Fact Sheet



iL Special 3000U/MP

Load receptor iL Special 3000U/MP is the right solution for you if you want to weigh pallets at flexible locations. Combined with a pallet truck filling becomes easy and saves time. Whether in hazardous areas or in a harsh environment: Benefit from efficient and safe work processes.



More information High performance with a wide range of solutions and options.

| Specifications | Facts | Details |
|--------------------------------|---|---|
| Weighing range | 600-3,000 kg | Interval: 200-1,000 g |
| Load cell | 4 strain gauge load cells | HLC 550 C3 |
| | | HLC 1110 C3 |
| | | SB4 10kN C3 |
| | | SB4 10kN C3 MI7.5 |
| Load capacity | 2,000-3,000 kg | Depending on weighing range |
| Dimensions | Width x depth in mm | |
| | 840/600 x 1,300/1,150 | Standard version |
| | 980/600 x 1,300/1,150 | Standard version |
| | 1,200/600 x 1,450/1,155 | Filling version |
| Overall height | 82.5-88 mm | Standard version |
| | 76-85 mm | Filling version |
| Materials | Stainless steel | |
| | Painted steel | Not for filling version |
| Mounting method | Free-standing | U-shaped pallet scale |
| IP rating | IP67 | Load cells and cable junction box, in casting |
| Explosion-proof version | EX zone 1/21 | Load cells in Ex ib version for Ex zone 1/21 |
| | EX zone 2/22 | Additional plate for Ex zone 2/22 |
| Ambient temperature | -10 °C to +40 °C | Operation |
| | -50 °C to +85 °C | Storage |
| Speed of temperature changes | Max. 5 °C/h | |
| Accuracy class | Class III | |
| Connectable weighing terminals | WM-3, iS10, iS20, iS25-Ex, iS30, iS30-Z2, iS30-Ex, iS50 Industrial Weighing Terminal, iS50-Z2, iS50-Ex Industrial Weighing Terminal, iS70 | |
| Options | Facts | Details |
| Accessories | Floor stand with | Not for filling version |
| | Holder for battery box | Stainless steel |
| | Holder for Ex battery box | |
| | - Transport bracket | |
| Special dimensions | On request | |
| Note | No explosion-proof version for painted load platters | |

Info graphics



Symbols













IP67 protection

EX zone 1/21

EX zone 2/22

Extra flat


SG

Multi Poin

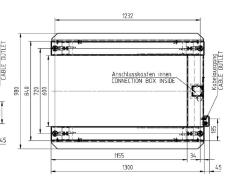
Dimensional drawings



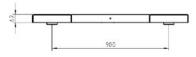
iL Special 3000U/MP 840/980 mm x 1300 mm



iL Special 3000U/MP 840 mm x 1300 mm



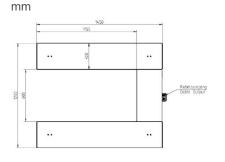
iL Special 3000U/MP 980 mm x 1300







iL Special 3000U/MP filling version



iL Special 3000U/MP filling version

Bizerba SE & Co. KG

Wilhelm-Kraut-Straße 65 72336 Balingen

T +49 7433 12-0 fax: +49 7433 12-2696 marketing@bizerba.com

www.bizerba.com

HF_iL Special 3000U/MP_V1_EN Subject to technical modifications Page 2 / 2